

Working diagrams Palfinger P 640 Jumbe - NX

on

Scania P450 LB 8x2

The working diagrams shown below have the following preconditions:

Solid line:

Standard working diagram

Working height = height of basket bottom + 2.0 m

The basket is in basic position (not turned) and retracted

Dashed line:

Maximum working diagram

Working height = height of basket bottom + 2.0 m

Workman basket turned into optimum position and extended

The following applies generally:

All specifications refer to standard aluminum basket.

Maximum inclination 0.5°

Set-up inclination is max. 1° with automatic range adjustment.

Deviations up to 2% possible due to component.

All dimensions are approximates.

Additional options might cause the outreach to be shorter.

The outreaches are approximate dimensions and depend on the chassis, the type of support and the lifting platform's additional equipment.

Illustrations of truck and unit are only of symbolic nature and do not allow any conclusions regarding technical design.

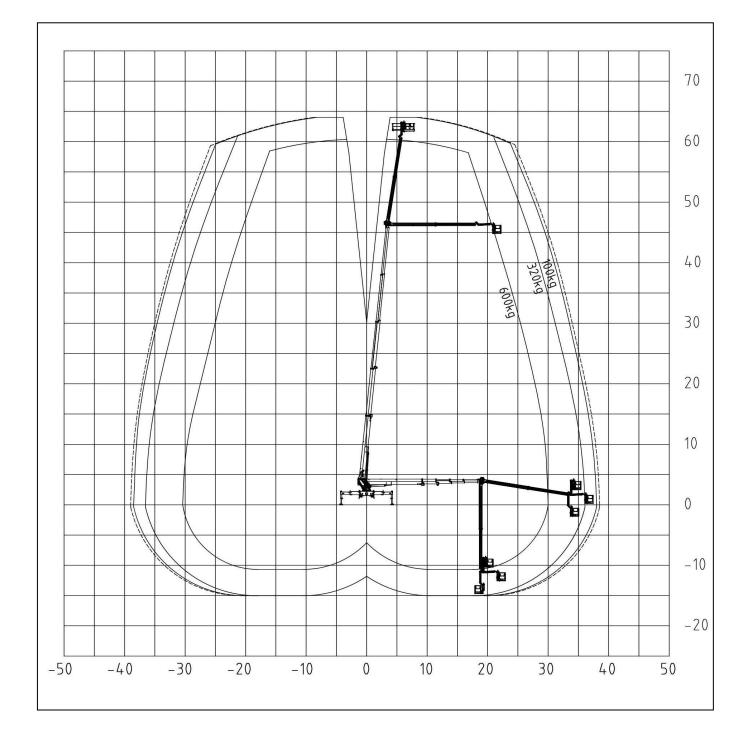
Subject to technical change!



Rear view

Extension of stabiliser
outrigger

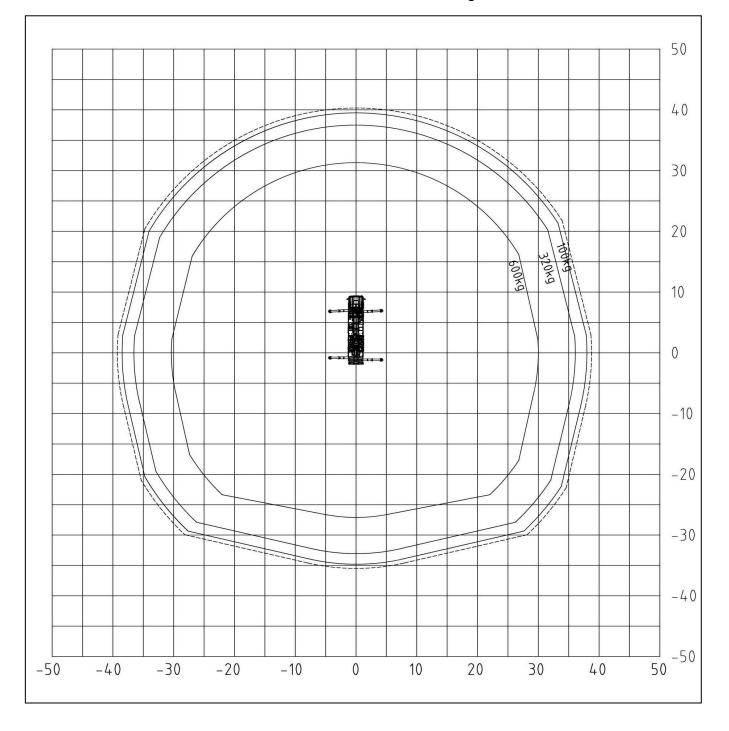
Front left	100%
Front right	100%
Rear left	100%
Rear right	100%





Top view

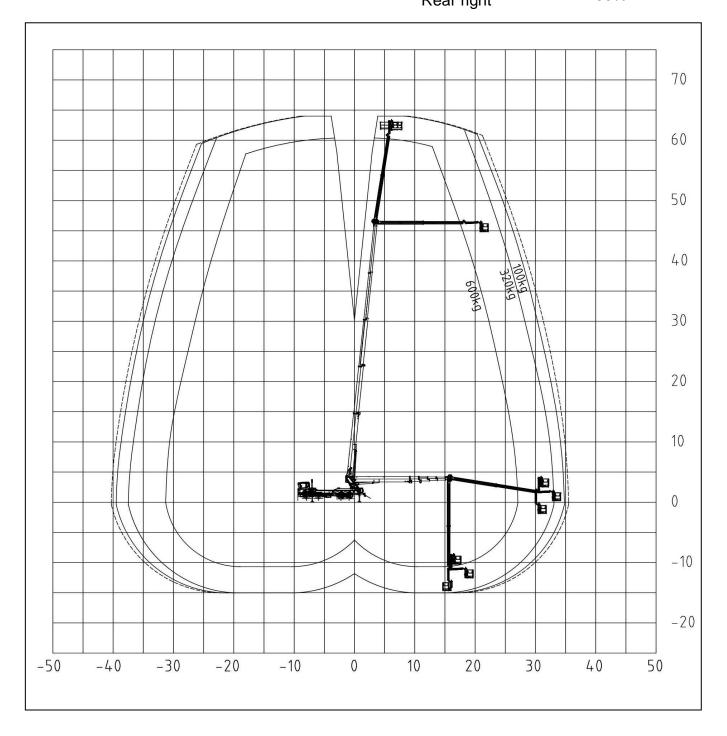
Extension of stabiliser	Front left	100%
outrigger	Front right	100%
	Rear left	100%
	Rear right	100%





Left view

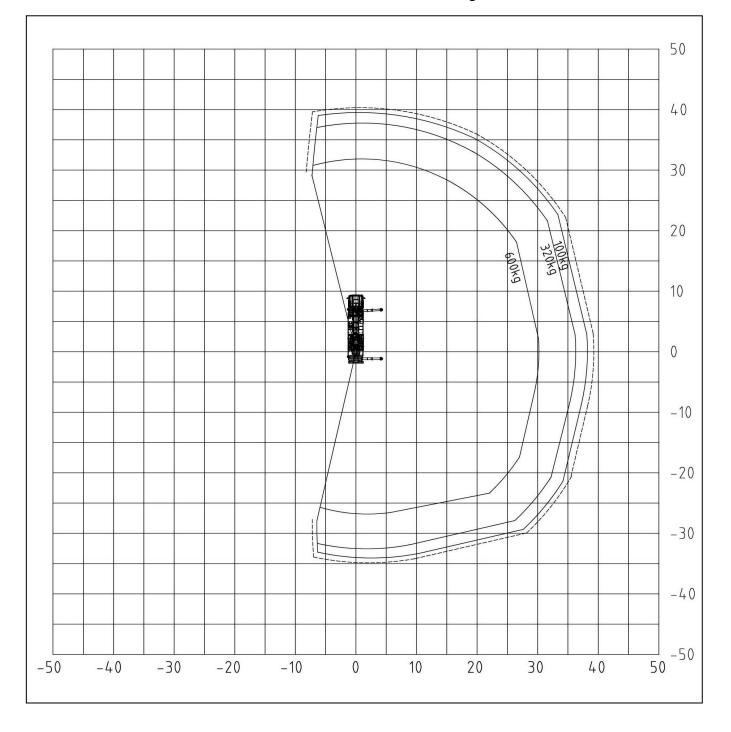
Extension of stabiliser	Front left	100%
outrigger	Front right	100%
	Rear left	100%
	Rear right	100%





Top view

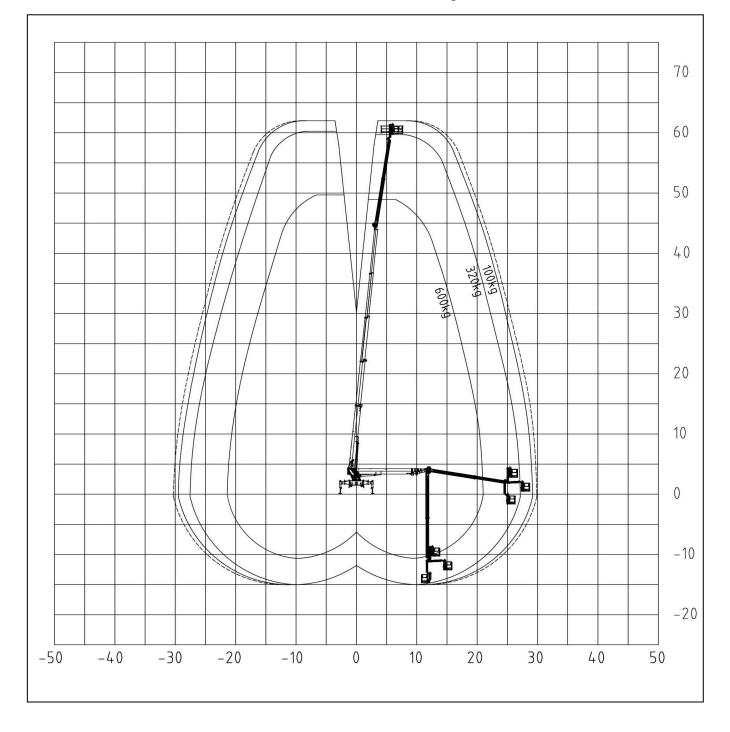
Extension of stabiliser	Front left	0%
outrigger	Front right	100%
	Rear left	0%
	Rear right	100%





Rear view

Extension of stabiliser	Front left	50%
outrigger	Front right	50%
	Rear left	50%
	Rear right	50%





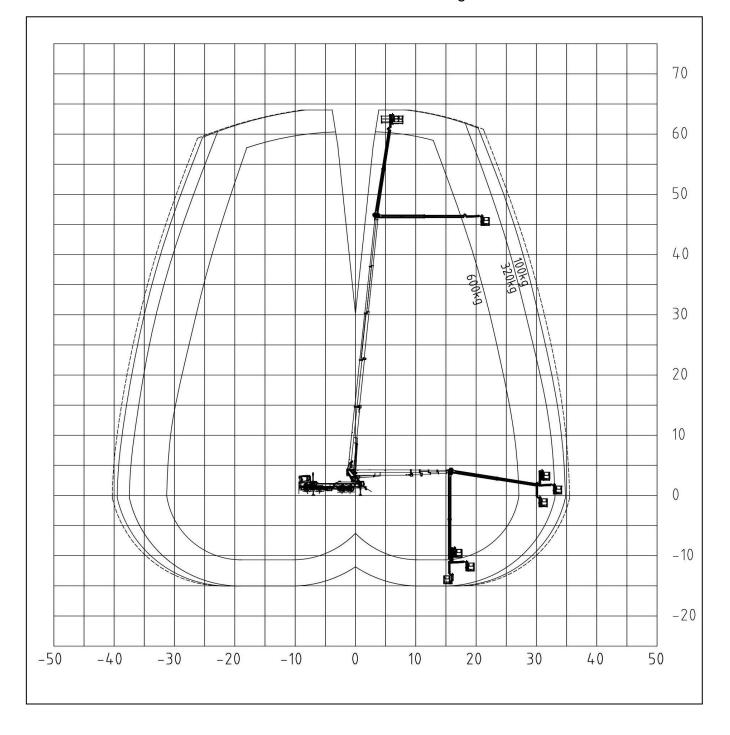
Top view

Extension of stabiliser Front left 50% outrigger Front right 50% 50% Rear left 50% Rear right 50 40 30 20 820K9 64009 10 0 -10 -20 -30 -40 ___ _50 50 -20 20 -50 -40 -30 -10 40 0 10 30



Left view

Extension of stabiliser	Front left	50%
outrigger	Front right	50%
	Rear left	50%
	Rear right	50%

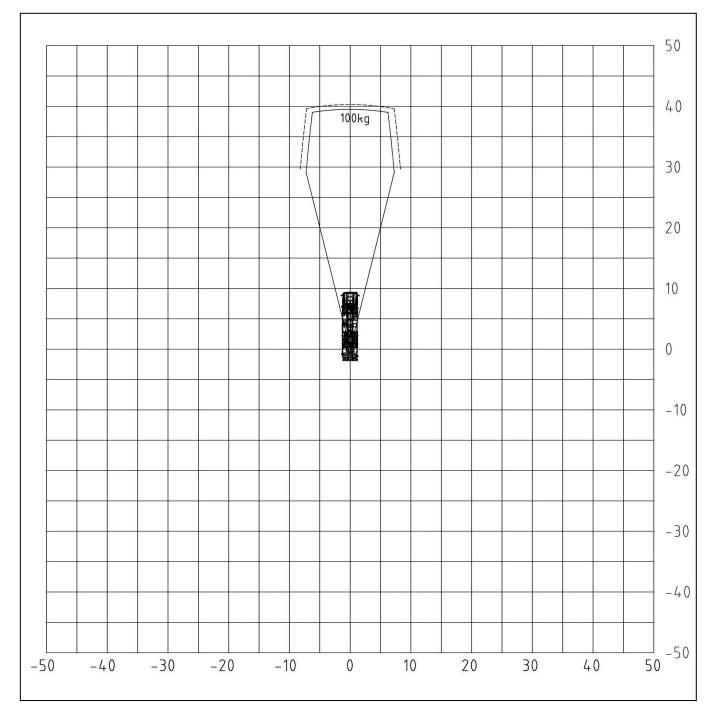




Top view

Extension of stabiliser outrigger

Front left	0%
Front right	0%
Rear left	0%
Rear right	0%
Rear right	0%





Left view

Extension of stabiliser	Front left	0%
outrigger	Front right	0%
	Rear left	0%
	Rear right	0%

